



Analytics & Reporting Training Guide

Population Management Module

***Readmission/Return Management
Module***

How to Interpret Risk Score Values

Predictor	Description	Suggested Range
ED Visit	Probability of an Emergency Department visit within the next 12 months	70% - 100%
ED 30 Day Return Rate	Probability of returning to the Emergency Department within 30 days	15% - 20%
Inpatient Admission	Probability of an inpatient Admission within the next 12 months	70% - 100%
30-Day Inpatient Readmission	Probability of having readmission within 30 days of discharge	15% - 20%
High Cost	Predicted cost of patient care within the next 12 months: \$35,000 represents the highest cost patients	\$700 — \$35,900

Modules



Volume and Market Share

Track and trend volumes and market share by service area, disease, payer and patient demographics.

Hospital Performance

Compare actual to target performance for key performance indicators (KPI) using case mix and severity adjusted targets, including statewide norms.

Population Management

Identify populations and individuals most at risk for future high costs, inpatient admissions, and emergency room visits.

Readmission / Return Management

Identify inpatient encounters most at risk for 30-day readmissions or 30 day ED returns.

Variation Management

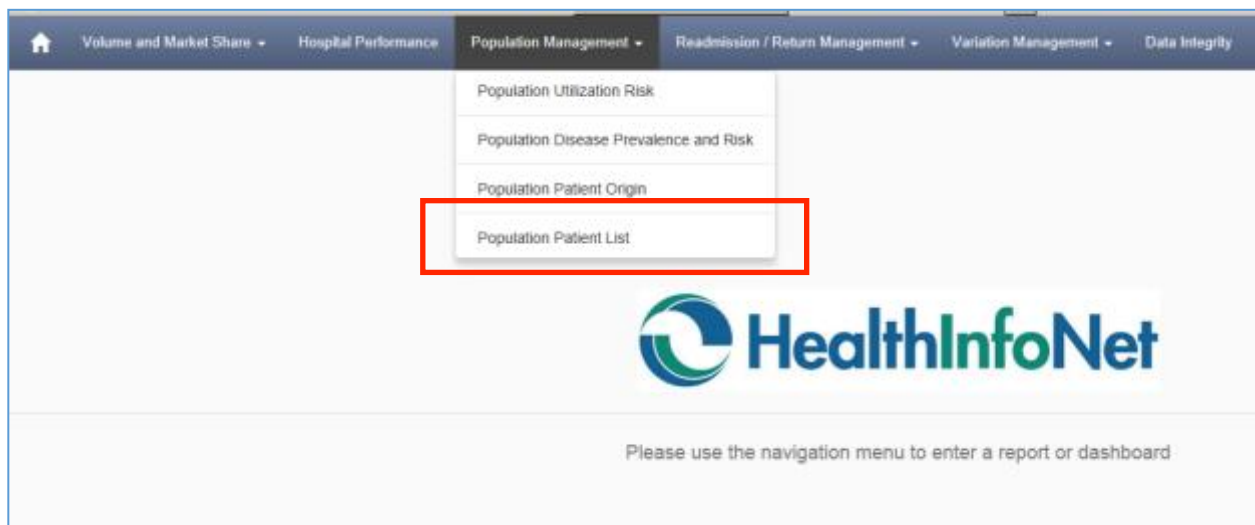
Understand resource variation by disease and cost category (length of stay, laboratory, radiology, etc.) to reduce unnecessary practice variation.

Population Management

The Population Patient List allows you to understand your individual patient risk for resource utilization, cost, and disease. Most often, these functions are used to create patient lists to identify those who are at high risk of an **ED visit** and **IP admission**.

Creating A Patient List – Risk of IP Admission within 12 Months

1. Go to the **Population Management** Tab
2. From the Drop Down, click on **Population Patient List**



You will now see the Filters



3. Click on the **Patient Assigned ACO** filter and select your ACO
4. Click on the **Patient Assigned PCP Facility** filter and select your facility

5. Click on the **Patient Assigned PCP site** filter and select your site
6. Click on the **Patient Assigned PCP** filter and select one or multiple PCPs*

Chronic Disease: All selected ▾

Chronic Disease Count: All selected ▾

Patient Attribution - Facility: All selected ▾

Payor Category: All selected ▾

Gender: Select All ▾

ZIP: ZIP

Care Management: Select All ▾

Patient Assigned ACO: All selected ▾

Patient Assigned PCP Facility: All selected ▾

Patient Assigned PCP Site: All selected ▾

Patient Assigned PCP: All selected ▾

Sort By: Select All ▾

Sort Direction: descending ▾

My Custom Views ▾

Next, you'll filter for the high risk of Inpatient Admission. Let's filter for those patients who are between 70 and 100 percent risk. This means that we are going to filter for patients who have a 70 to 100% probability of being admitted to a hospital within the next 12 months. **Your organization can decide what percentage risk to focus on.**

7. Click on the **Risk Score – Inpatient Admission** filter and **70-100**

Volume and Market Share - Hospital Performance - Population Management - Readmission / Return Management - Variation Management -

Risk Score - Predicted Cost: All selected ▾

Risk Score - Predicted Cost - 3 Month Change: All selected ▾

Risk Score - Disease Diabetes: All selected ▾

Risk Score - Disease CHF: All selected ▾

Patient First Name: Patient First Name

State: All selected ▾

Apply

Risk Score - ED Visit: All selected ▾

Risk Score - ED Visit - 3 Month Change: All selected ▾

Risk Score - Disease AML: All selected ▾

Risk Score - Disease Hypertension: All selected ▾

Risk Score - Disease Asthma: All selected ▾

Patient Last Name: Patient Last Name

County: All selected ▾

Risk Score - Inpatient Admission: 3 selected ▾

Q S

☐ Select all

☐ [0, 10)

☐ [10, 20)

☐ [20, 30)

☐ [30, 40)

☐ [40, 50)

☐ [50, 60)

☐ [60, 70)

☒ [70, 80)

☒ [80, 90)

☒ [90, 100]

8. Click on the **Sort by Filter** and select **Risk Score – IP Admission**
9. Click on the **Sort Direction Filter** and select **descending**

Chronic Disease

All selected ▾

Chronic Disease Count

All selected ▾

Patient Attribution - Facility

All selected ▾

Payor Category

All selected ▾

Gender

Select All ▾

ZIP

ZIP

Care Management

Select All ▾

Patient Assigned ACO

All selected ▾

Patient Assigned PCP Facility

All selected ▾

Patient Assigned PCP Site

All selected ▾

Patient Assigned PCP

All selected ▾

Sort By

Risk Score - Inpa...

Sort Direction

descending ▾

My Custom Views ▾

10. Click on the **Apply** button for the list to generate

Home

Volume and Market Share

Hospital Performance

Population Management

Readmission / Return Management

Variation Management

Data Integrity

Support

Welcome, dr

Risk Score - Predicted Cost

All selected ▾

Risk Score - Predicted Cost - 3 Month Change

All selected ▾

Risk Score - Disease Diabetes

All selected ▾

Risk Score - Disease CHF

All selected ▾

Patient First Name

Patient First Name

State

All selected ▾

Risk Score - ED Visit

All selected ▾

Risk Score - ED Visit - 3 Month Change

All selected ▾

Risk Score - Disease AMI

All selected ▾

Risk Score - Disease Hypertension

All selected ▾

Risk Score - Disease Asthma

All selected ▾

Patient Last Name

Patient Last Name

County

All selected ▾

Risk Score - Inpatient Admission

All selected ▾

Risk Score - IP Admission - 3 Month Change

All selected ▾

Risk Score - Disease CVA

All selected ▾

Risk Score - Disease COPD

All selected ▾

Risk Score - Mortality

All selected ▾

Age Group

All selected ▾

City

All selected ▾

Chronic Disease

All selected ▾

Chronic Disease Count

All selected ▾

Patient Attribution - Facility

All selected ▾

Payor Category

All selected ▾

Gender

Select All ▾

ZIP

ZIP

Care Management

Select All ▾

Patient Assigned ACO

All selected ▾

Patient Assigned PCP Facility

All selected ▾

Patient Assigned PCP Site

All selected ▾

Patient Assigned PCP

All selected ▾

Sort By

Select All ▾

Sort Direction

descending ▾

My Custom Views ▾

Apply

When you scroll down, you can view your **patient list**. As you can see, your list is sorted in descending order by risk score. If you want to toggle through the pages of patients, simply use the buttons to go from one page to the next. (Note: the Demo system blocks PHI, so the patient's name is replaced with a #)

Items

1

2

3

4

5

6

7

8

9

10

11

12

13

14

15

16

17

18

19

20

21

22

23

24

25

26

27

28

29

30

31

32

33

34

35

36

37

38

39

40

41

42

43

44

45

46

47

48

49

50

51

52

53

54

55

56

57

58

59

60

61

62

63

64

65

66

67

68

69

70

71

72

73

74

75

76

77

78

79

80

81

82

83

84

85

86

87

88

89

90

91

92

93

94

95

96

97

98

99

100

Population Patient list

Population Utilization Statistics - Last 12 Months

Total Patients

Inpatient Admissions

Inpatient Days

Emergency Visits

Outpatient Visits

4

1

3

42

122

Patient Name	Age	Gender	DOB	Predicted Future Cost	Risk Score - ED Visit	Risk Score - IP Admission	Risk Score - Mortality	Risk Score - Disease AMI	Risk Score - Disease CVA	Risk Score - Disease Diabetes	Risk Score - Disease CHF	Risk Score - Disease Hypertension	Risk Score - Disease COPD	Risk Score - Disease Asthma	Chronic Disease Count
82560	Age	Gender	mm-dd-yyyy	\$15,000	91	12	19	1	0	100	4	100	10	14	23
152399	Age	Gender	mm-dd-yyyy	\$26,900	80	12	14	0	2	14	100	100	100	5	43
856532	Age	Gender	mm-dd-yyyy	\$18,000	77	13	9	0	0	3	1	8	4	100	9
907832	Age	Gender	mm-dd-yyyy	\$9,100	74	8	9	0	0	1	1	4	0	8	1

If you want to save the filters, click on **My Custom Views** and put a title for the saved filters. After that, click **Remember My Filters** and you will have your filters saved for next time.

Chronic Disease
All selected ▾

Chronic Disease Count
All selected ▾

Patient Attribution - Facility
All selected ▾

Payor Category
All selected ▾

Gender
Select All ▾

ZIP
ZIP

Care Management
Select All ▾

Patient Assigned ACO
All selected ▾

Patient Assigned PCP Facility
All selected ▾

Patient Assigned PCP Site
All selected ▾

Patient Assigned PCP
All selected ▾

Sort By
Risk Score - Inpa...

Sort Direction
descending ▾

My Custom Views ▾

If you want to use the list offline, Click on the **Actions** function and export the list as an excel, PDF, CSV etc.

Risk Score - Predicted Cost
All selected ▾

Risk Score - Predicted Cost - 3 Month Change
All selected ▾

Risk Score - Disease Diabetes
All selected ▾

Risk Score - Disease CHF
All selected ▾

Patient First Name
Patient First Name

State
All selected ▾

Apply

Risk Score - ED Visit
3 selected ▾

Risk Score - ED Visit - 3 Month Change
All selected ▾

Risk Score - Disease AMI
All selected ▾

Risk Score - Disease Hypertension
All selected ▾

Risk Score - Disease Asthma
All selected ▾

Patient Last Name
Patient Last Name

County
All selected ▾

Risk Score - Inpatient Admission
All selected ▾

Risk Score - IP Admission - 3 Month Change
All selected ▾

Risk Score - Disease CVA
All selected ▾

Risk Score - Disease COPD
All selected ▾

Risk Score - Mortality
All selected ▾

Age Group
All selected ▾

City
All selected ▾

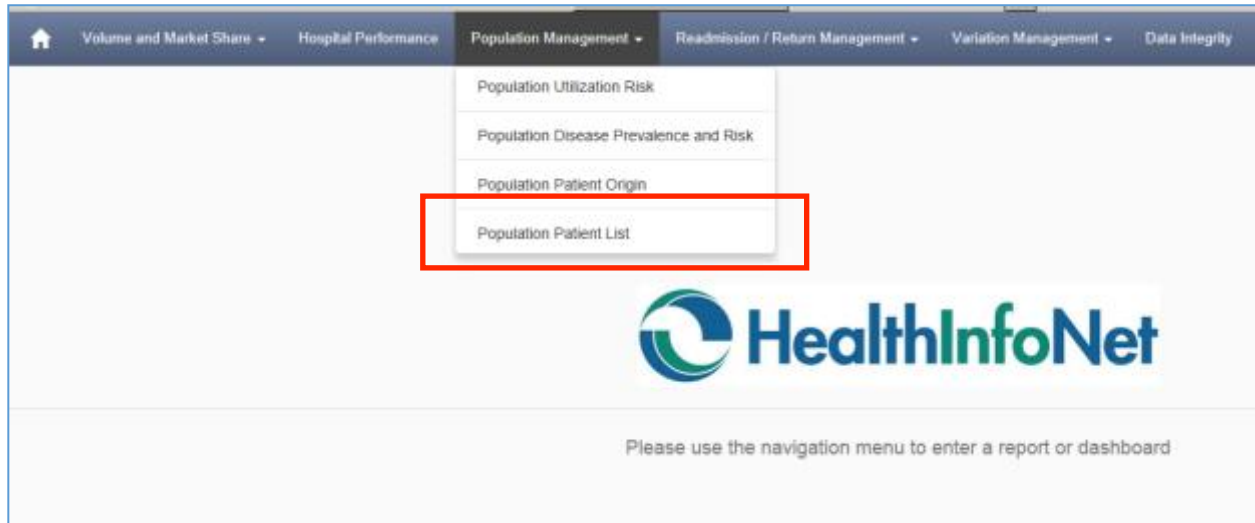
Actions
Export ▾
XML file with report data
CSV (comma delimited)
PDF
Excel
TIFF file
Word
MHTML (web archive)

Total Patients **Inpatient**
4

Patient Name	Age	Gender	DOB	Predicted Future Cost	Risk Score - ED Visit	Risk Score - IP Admission	Risk Score - Mortality
89560	Age	Gender	mm-dd-yyyy	\$15,000	91	12	19
152398	Age	Gender	mm-dd-yyyy	\$35,900	80	12	14
959530	Age	Gender	mm-dd-yyyy	\$15,000	77	13	0
907610	Age	Gender	mm-dd-yyyy	\$9,100	74	6	0

Creating A Patient List – Risk of ED Visit within 12 months

1. Go to the **Population Management** Tab
2. From the Drop Down, click on **Population Patient List**



You will now see the Filters



3. Click on the **Patient Assigned ACO** filter and select your ACO
4. Click on the **Patient Assigned PCP Facility** filter and select your facility
5. Click on the **Patient Assigned PCP site** filter and select your site
6. Click on the **Patient Assigned PCP** filter and select one or multiple PCPs*

Chronic Disease
All selected ▾

Chronic Disease Count
All selected ▾

Patient Attribution - Facility
All selected ▾

Payor Category
All selected ▾

Gender
Select All ▾

ZIP
ZIP

Care Management
Select All ▾

Patient Assigned ACO
All selected ▾

Patient Assigned PCP Facility
All selected ▾

Patient Assigned PCP Site
All selected ▾

Patient Assigned PCP
All selected ▾

Sort By
Select All ▾

Sort Direction
descending ▾

[My Custom Views ▾](#)

Next, you'll filter for the high risk of ED patients. Let's filter for those patients who are between 70 and 100 percent risk. This means that we are going to filter for patients who have a 70 to 100% probability to come into the Emergency Department within the next 12 months. **Your organization can decide what percentage risk to focus on.**

7. Click on the **Risk Score – ED Visit** filter and **70-100**

Risk Score - Predicted Cost
All selected ▾

Risk Score - Predicted Cost - 3 Month Change
All selected ▾

Risk Score - Disease Diabetes
All selected ▾

Risk Score - Disease CHF
All selected ▾

Patient First Name
Patient First Name

State
All selected ▾

Risk Score - ED Visit
3 selected ▾

Q Se

☐ Select all

☐ [0, 10)

☐ [10, 20)

☐ [20, 30)

☐ [30, 40)

☐ [40, 50)

☐ [50, 60)

☐ [60, 70)

☒ [70, 80)

☒ [80, 90)

☒ [90, 100]

Risk Score - Inpatient Admission
All selected ▾

Risk Score - IP Admission - 3 Month Change
All selected ▾

Risk Score - Disease CVA
All selected ▾

Risk Score - Disease COPD
All selected ▾

Risk Score - Mortality
All selected ▾

Age Group
All selected ▾

City
All selected ▾

Apply

8. Click on the **Sort by Filter** and select **Risk Score – ED Visit**

9. Click on the **Sort Direction** Filter and select **descending**

Chronic Disease

All selected ▾

Chronic Disease Count

All selected ▾

Patient Attribution - Facility

All selected ▾

Payor Category

All selected ▾

Gender

Select All ▾

ZIP

ZIP

Care Management

Select All ▾

Patient Assigned ACO

All selected ▾

Patient Assigned PCP Facility

All selected ▾

Patient Assigned PCP Site

All selected ▾

Patient Assigned PCP

All selected ▾

Sort By

Risk Score - ED ...

Sort Direction

descending ▾

My Custom Views ▾

10. Click on the **Apply** button for the list to generate

Home

Volume and Market Share ▾

Hospital Performance ▾

Population Management ▾

Readmission / Return Management ▾

Utilization Management ▾

Data Integrity ▾

Support ▾

Welcome: All

Risk Score - Predicted Cost

All selected ▾

Risk Score - Predicted Cost - 3 Month Change

All selected ▾

Risk Score - Disease Diabetes

All selected ▾

Risk Score - Disease CHF

All selected ▾

Patient First Name

Patient First Name

State

All selected ▾

Apply

Risk Score - ED Visit

All selected ▾

Risk Score - ED Visit - 3 Month Change

All selected ▾

Risk Score - Disease AMI

All selected ▾

Risk Score - Disease Hypertension

All selected ▾

Risk Score - Disease Asthma

All selected ▾

Patient Last Name

Patient Last Name

County

All selected ▾

Risk Score - Inpatient Admission

All selected ▾

Risk Score - IP Admission - 3 Month Change

All selected ▾

Risk Score - Disease CVA

All selected ▾

Risk Score - Disease COPD

All selected ▾

Risk Score - Mortality

All selected ▾

Age Group

All selected ▾

City

All selected ▾

Chronic Disease

All selected ▾

Chronic Disease Count

All selected ▾

Patient Attribution - Facility

All selected ▾

Payor Category

All selected ▾

Gender

Select All ▾

ZIP

ZIP

Care Management

Select All ▾

Patient Assigned ACO

All selected ▾

Patient Assigned PCP Facility

All selected ▾

Patient Assigned PCP Site

All selected ▾

Patient Assigned PCP

All selected ▾

Sort By

Select All ▾

Sort Direction

descending ▾

My Custom Views ▾

When you scroll down, you can view your **patient list**. As you can see, your list is sorted in descending order by risk score. If you want to toggle through the pages of patients, simply use the buttons to go from one page to the next. (Note: the Demo system blocks PHI, so the patient's name is replaced with a #)

1

2

3

4

5

6

7

8

9

10

11

12

13

14

15

16

17

18

19

20

21

22

23

24

25

26

27

28

29

30

31

32

33

34

35

36

37

38

39

40

41

42

43

44

45

46

47

48

49

50

51

52

53

54

55

56

57

58

59

60

61

62

63

64

65

66

67

68

69

70

71

72

73

74

75

76

77

78

79

80

81

82

83

84

85

86

87

88

89

90

91

92

93

94

95

96

97

98

99

100

1

2

3

4

5

6

7

8

9

10

11

12

13

14

15

16

17

18

19

20

21

22

23

24

25

26

27

28

29

30

31

32

33

34

35

36

37

38

39

40

41

42

43

44

45

46

47

48

49

50

51

52

53

54

55

56

57

58

59

60

61

62

63

64

65

66

67

68

69

70

71

72

73

74

75

76

77

78

79

80

81

82

83

84

85

86

87

88

89

90

91

92

93

94

95

96

97

98

99

100

Population Patient list

Population Utilization Statistics - Last 12 Months

Total Patients

Inpatient Admissions

Inpatient Days

Emergency Visits

Outpatient Visits

4

1

3

42

102

Patient Name	Age	Gender	DOB	Predicted Future Cost	Risk Score - ED Visit	Risk Score - IP Admission	Risk Score - Mortality	Risk Score - Disease AMI	Risk Score - Disease CVA	Risk Score - Disease Diabetes	Risk Score - Disease CHF	Risk Score - Disease Hypertension	Risk Score - Disease COPD	Risk Score - Disease Asthma	Chronic Disease Count
89560	Age	Gender	mm-dd-yyyy	\$15,000	91	12	19	1	0	100	4	100	10	14	23
552389	Age	Gender	mm-dd-yyyy	\$35,900	80	12	14	0	2	14	100	100	100	5	43
895630	Age	Gender	mm-dd-yyyy	\$15,000	77	13	0	0	0	0	1	0	4	100	9
907813	Age	Gender	mm-dd-yyyy	\$8,100	74	8	0	0	0	1	1	4	0	0	1

If you want to save the filters, click on **My Custom Views** and put a title for the saved filters. After that, click **Remember My Filters** and you will have your filters saved for next time.

10

Chronic Disease

All selected ▾

Chronic Disease Count

All selected ▾

Patient Attribution - Facility

All selected ▾

Payor Category

All selected ▾

Gender

Select All ▾

ZIP

ZIP

Care Management

Select All ▾

Patient Assigned ACO

All selected ▾

Patient Assigned PCP Facility

All selected ▾

Patient Assigned PCP Site

All selected ▾

Patient Assigned PCP

All selected ▾

Sort By

Risk Score - ED ...

Sort Direction

descending ▾

My Custom Views ▾

If you want to use the list offline, Click on the **Actions** function and export the list as an excel, PDF, CSV etc.

Risk Score - Predicted Cost

All selected ▾

Risk Score - Predicted Cost - 3 Month Change

All selected ▾

Risk Score - Disease Diabetes

All selected ▾

Risk Score - Disease CHF

All selected ▾

Patient First Name

Patient First Name

State

All selected ▾

Apply

Risk Score - ED Visit

3 selected ▾

Risk Score - ED Visit - 3 Month Change

All selected ▾

Risk Score - Disease AMI

All selected ▾

Risk Score - Disease Hypertension

All selected ▾

Risk Score - Disease Asthma

All selected ▾

Patient Last Name

Patient Last Name

County

All selected ▾

Risk Score - Inpatient Admission

All selected ▾

Risk Score - IP Admission - 3 Month Change

All selected ▾

Risk Score - Disease CVA

All selected ▾

Risk Score - Disease COPD

All selected ▾

Risk Score - Mortality

All selected ▾

Age Group

All selected ▾

City

All selected ▾

Actions ▾

Export ▾

XML file with report data

CSV (comma delimited)

PDF

Excel

TIFF file

Word

MHTML (web archive)

Total Patients

Inpatient

4

Patient Name	Age	Gender	DOB	Predicted Future Cost	Risk Score - ED Visit	Risk Score - IP Admission	Risk Score - Mortality
89560	Age	Gender	mm-dd-yyyy	\$15,000	91	12	19
152398	Age	Gender	mm-dd-yyyy	\$35,900	80	12	14
959530	Age	Gender	mm-dd-yyyy	\$15,000	77	13	0
907810	Age	Gender	mm-dd-yyyy	\$9,100	74	6	0

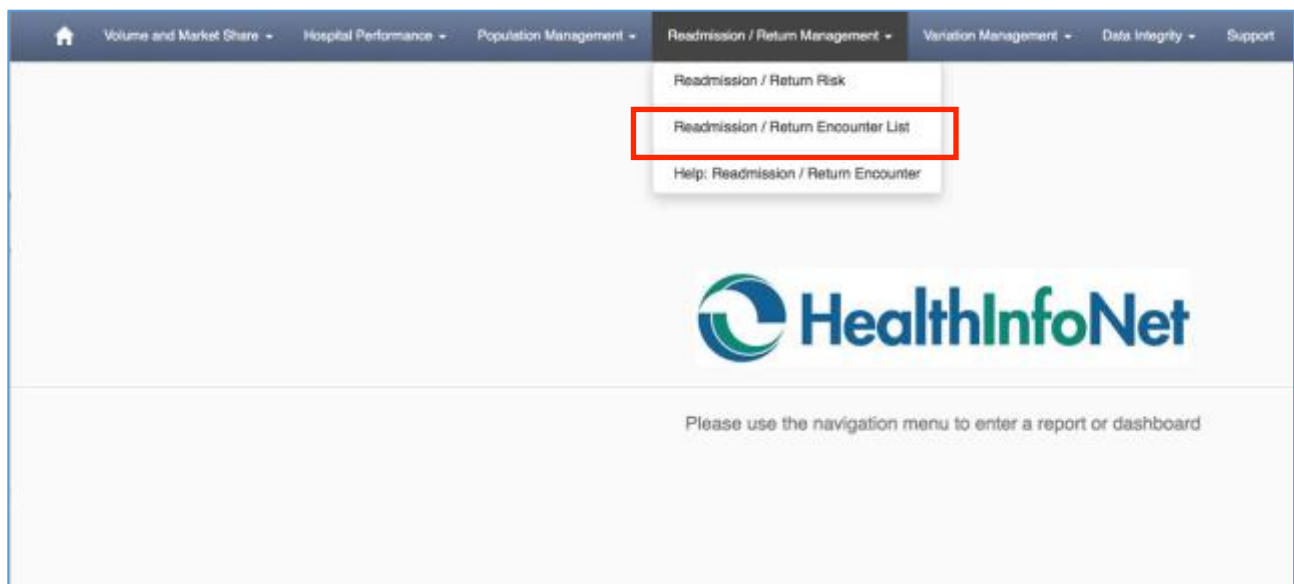
* This is only if you are managing patients at a provider level

Readmission / Return Management

The Readmission/Return Encounter List Function allows you to identify patients within your ACO/PCP population who are at high risk of a **30 Day Readmission** or **30 Day Return ED**.

Identifying Patients At-Risk of 30 Readmission (ACO)

1. Go to the [Readmission/Return Management](#) Tab
2. From the Drop Down, click on [Readmission/Return Encounter List](#)



This will bring you to the Filters

3. Click on the [Patient Assigned ACO](#) filter and select your ACO
4. Click on the [Patient Assigned PCP Facility](#) filter and select your facility
5. Click on the [Patient Assigned PCP site](#) filter and select your site
6. Click on the [Patient Assigned PCP](#) filter and select one or multiple PCPs*
7. Click on the [Encounter Type](#) filter and make sure only [Inpatient Visit](#) is selected
8. Click on the [Encounter Status](#) filter and make sure only [Active Patients](#) is selected
9. Click on the [Sort by Filter](#) and select [IP Readmission Risk Score](#)
10. Click on the [Sort Direction](#) Filter and make sure [descending](#) is selected

Note: The [Admission Date From](#) and [Admission Date To](#) filters default to 30 days, so you don't have to change anything for that filter

Volume and Market Share | Hospital Performance | Population Management | **Readmission / Return Management** | Variation Management | Data Integrity | Support

Admission Date From: 08/07/2016 | Admission Date To: 08/06/2016 | Discharge Date From: | Discharge Date To: | Encounter Type: Inpatient = | Sort By: IP Readmission ...

Risk Score - IP 30 day Readmission: All selected = | Risk Score - ED 30 day Return: All selected = | Risk Score - Predicted Cost: All selected = | IP 30 Day Readmission: Select All = | ED 30 Day Return: Select All = | Sort Direction: descending =

Age Group: All selected = | Gender: Select All = | Chronic Disease: All selected = | Primary Diagnosis Category: All selected = | Primary Procedure Category: All selected =

State: All selected = | County: All selected = | City: All selected = | ZIP: | Payor Category: All selected =

Patient First Name: Patient First Name | Patient Last Name: Patient Last Name | Intervention: Select All = | Care Management: Select All = | Encounter Status: Active Patient =

Patient Assigned ACO: St. Joseph Hospital... | Patient Assigned PCP Facility: St. Joseph Hospital... | Patient Assigned PCP Site: St. Joseph Interna... | Patient Assigned PCP: All selected = | Discharge Facility: All selected =

Apply

11. Click on the **Apply** button for the list to generate (Note: the Demo system blocks PHI, so the patient's name is replaced with a #)

Volume and Market Share | Hospital Performance | Population Management | **Readmission / Return Management** | Variation Management | Data Integrity | Support

Admission Date From: 08/07/2016 | Admission Date To: 08/06/2016 | Discharge Date From: | Discharge Date To: | Encounter Type: Inpatient = | Sort By: IP Readmission ...

Risk Score - IP 30 day Readmission: All selected = | Risk Score - ED 30 day Return: All selected = | Risk Score - Predicted Cost: All selected = | IP 30 Day Readmission: Select All = | ED 30 Day Return: Select All = | Sort Direction: descending =

Age Group: All selected = | Gender: Select All = | Chronic Disease: All selected = | Primary Diagnosis Category: All selected = | Primary Procedure Category: All selected =

State: All selected = | County: All selected = | City: All selected = | ZIP: | Payor Category: All selected =

Patient First Name: Patient First Name | Patient Last Name: Patient Last Name | Intervention: Select All = | Care Management: Select All = | Encounter Status: Active Patient =

Patient Assigned ACO: St. Joseph Hospital... | Patient Assigned PCP Facility: St. Joseph Hospital... | Patient Assigned PCP Site: St. Joseph Interna... | Patient Assigned PCP: All selected = | Discharge Facility: All selected =

Apply

When you scroll down, you can view your **patient list**. As you can see, your list is sorted in descending order by risk score. If you want to toggle through the pages of patients, simply use the buttons to go from one page to the next.

Readmission / Return Encounter list

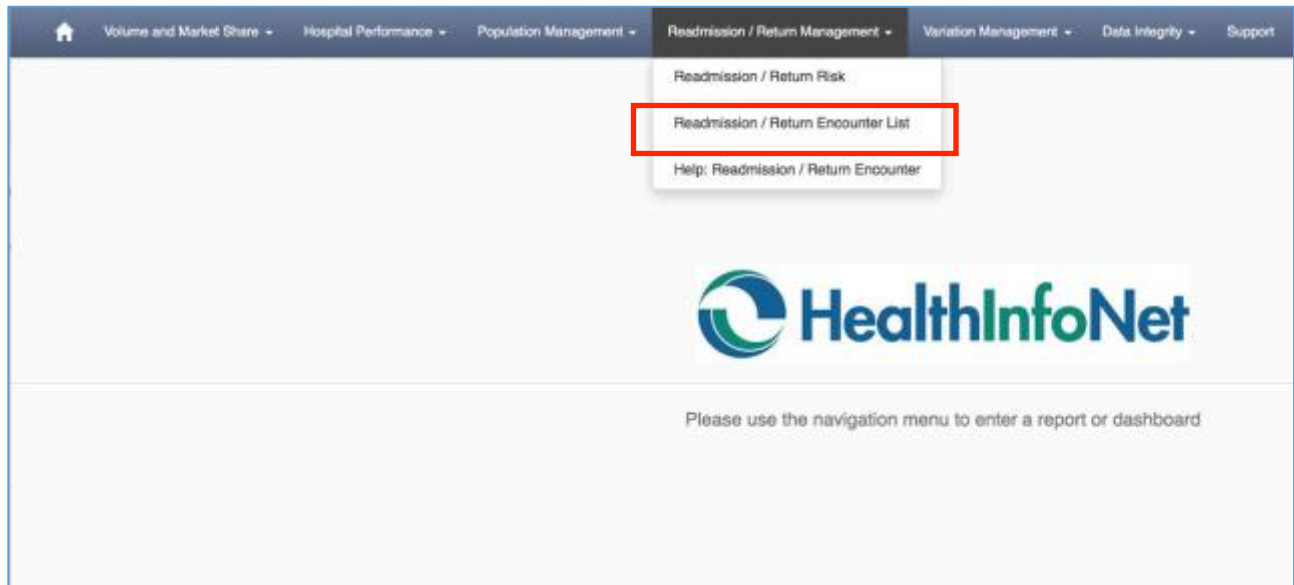
Total Patients: 10 | Total Inpatient Encounters: 10 | Total Emergency Encounters: 0 | Total Long Term Care Encounters: 0

Patient Name	Age	Gender	DOB	Discharge Facility	ED Return Risk Score	ED 30 Day Return	IP Readmission Risk Score	IP 30 Day Readmission	Predicted Future Cost	Readmit / Revisit to Facility	Intervention	Facility MRN ID	Facility Encounter ID
#5179	Age	Gender	mm/dd/yyyy	Eastern Maine Medical Center			35		\$35,900		Yes	MRN ID	Encounter ID
#5309	Age	Gender	mm/dd/yyyy	Eastern Maine Medical Center			26		\$35,900		Yes	MRN ID	Encounter ID
#533314	Age	Gender	mm/dd/yyyy	St. Joseph Hospital			26		\$15,000		Yes	MRN ID	Encounter ID
#57451	Age	Gender	mm/dd/yyyy	Eastern Maine Medical Center			26		\$35,900		Yes	MRN ID	Encounter ID
#74336	Age	Gender	mm/dd/yyyy	St. Joseph Hospital			21		\$15,000		Yes	MRN ID	Encounter ID
#900119	Age	Gender	mm/dd/yyyy	Eastern Maine Medical Center			13		\$1,500		Yes	MRN ID	Encounter ID
#97367	Age	Gender	mm/dd/yyyy	Eastern Maine Medical Center			8		\$5,000		Yes	MRN ID	Encounter ID
#20010	Age	Gender	mm/dd/yyyy	Eastern Maine Medical Center			6		\$3,500		Yes	MRN ID	Encounter ID
#890353	Age	Gender	mm/dd/yyyy	St. Joseph Hospital			6		\$15,000		Yes	MRN ID	Encounter ID
#48182	Age	Gender	mm/dd/yyyy	Eastern Maine Medical Center			4		\$2,500		Yes	MRN ID	Encounter ID

If you want to save the filters, click on **My Custom Views** and put a title for the saved filters. After that, click **Remember My Filters** and you will have your filters saved for next time.

Identifying Patients At-Risk of 30 Day ED Return

1. Go to the **Readmission/Return Management** Tab
2. From the Drop Down, click on **Readmission/Return Encounter List**



This will bring you to the Filters

3. Click on the **Admission Date From** filter and set it 2 days back, you will leave the **Admission Date To** filter as-is (it defaults to today)
4. Click on the **Patient Assigned ACO** filter and select your ACO
5. Click on the **Patient Assigned PCP Facility** filter and select your facility
6. Click on the **Patient Assigned PCP site** filter and select your site
7. Click on the **Patient Assigned PCP** filter and select one or multiple PCPs*
8. Click on the **Encounter Type** filter and make sure only **Emergency Encounters** is selected
9. Click on the **Encounter Status** filter and make sure only **Discharged Patients** is selected
10. Click on the **Sort by Filter** and select **ED Return Risk Score**
11. Click on the **Sort Direction** Filter and make sure **descending** is selected

12. Click on the **Apply** button for the list to generate (Note: the Demo system blocks PHI, so the patient's name is replaced with a #)

When you scroll down, you can view your **patient list**. As you can see, your list is sorted in descending order by risk score. If you want to toggle through the pages of patients, simply use the buttons to go from one page to the next.

Readmission / Return Encounter list													
		Total Patients		Total Inpatient Encounters		Total Emergency Encounters		Total Long Term Care Encounters					
		248		0		311		0					
Patient Name	Age	Gender	DOB	Discharge Facility	ED Return Risk Score	ED 30 Day Return	IP Readmission Risk Score	IP 30 Day Readmission	Predicted Future Cost	Readmit / Revisit to Facility	Intervention	Facility MRN	Facility Encounter ID
143343	Age	Gender	mm/dd/yyyy	St. Joseph Hospital	94	◆			\$35,900	St. Joseph Hospital	Yes	MRN ID	Encounter ID
143343	Age	Gender	mm/dd/yyyy	St. Joseph Hospital	94	◆			\$35,900	St. Joseph Hospital	Yes	MRN ID	Encounter ID
143343	Age	Gender	mm/dd/yyyy	Eastern Maine Medical Center	94	◆			\$35,900	St. Joseph Hospital	Yes	MRN ID	Encounter ID
143343	Age	Gender	mm/dd/yyyy	St. Joseph Hospital	94	◆			\$35,900	St. Joseph Hospital	Yes	MRN ID	Encounter ID
143343	Age	Gender	mm/dd/yyyy	St. Joseph Hospital	94	◆			\$35,900	St. Joseph Hospital	Yes	MRN ID	Encounter ID
143343	Age	Gender	mm/dd/yyyy	St. Joseph Hospital	94	◆			\$35,900	St. Joseph Hospital	Yes	MRN ID	Encounter ID
143343	Age	Gender	mm/dd/yyyy	St. Joseph Hospital	94	◆			\$35,900	St. Joseph Hospital	Yes	MRN ID	Encounter ID
143343	Age	Gender	mm/dd/yyyy	Eastern Maine Medical Center	94	◆			\$35,900	St. Joseph Hospital	Yes	MRN ID	Encounter ID

If you want to save the filters, click on **My Custom Views** and put a title for the saved filters. After that, click **Remember My Filters** and you will have your filters saved for next time.

Volume and Market Share | Hospital Performance | Population Management | **Readmission / Return Management** | Version Management | Data Integrity | Support

Admission Date From
06/07/2018
Risk Score - IP 30 day Readmission
All selected -
Age Group
All selected -
State
All selected -
Patient First Name
Patient First Name
Patient Assigned ACO
St. Joseph Hospi...

Admission Date To
09/04/2018
Risk Score - ED 30 day Return
All selected -
Gender
Select All -
County
All selected -
Patient Last Name
Patient Last Name
Patient Assigned PCP Facility
St. Joseph Hospi...

Discharge Date From
Discharge Date
Risk Score - Predicted Cost
All selected -
Chronic Disease
All selected -
City
All selected -
Intervention
Select All -
Patient Assigned PCP Site
St. Joseph Interna...

Discharge Date To
Discharge Date
IP 30 Day Readmission
Select All -
Primary Diagnosis Category
All selected -
ZIP
ZIP
Care Management
Select All -
Patient Assigned PCP
All selected -

Encounter Type
Emergency -
ED 30 Day Return
Select All -
Primary Procedure Category
All selected -
Payor Category
All selected -
Encounter Status
Discharged Patie...
Discharge Facility
All selected -

Sort By
ED Return Risk S...
Sort Direction
descending -
My Custom Views -

Apply

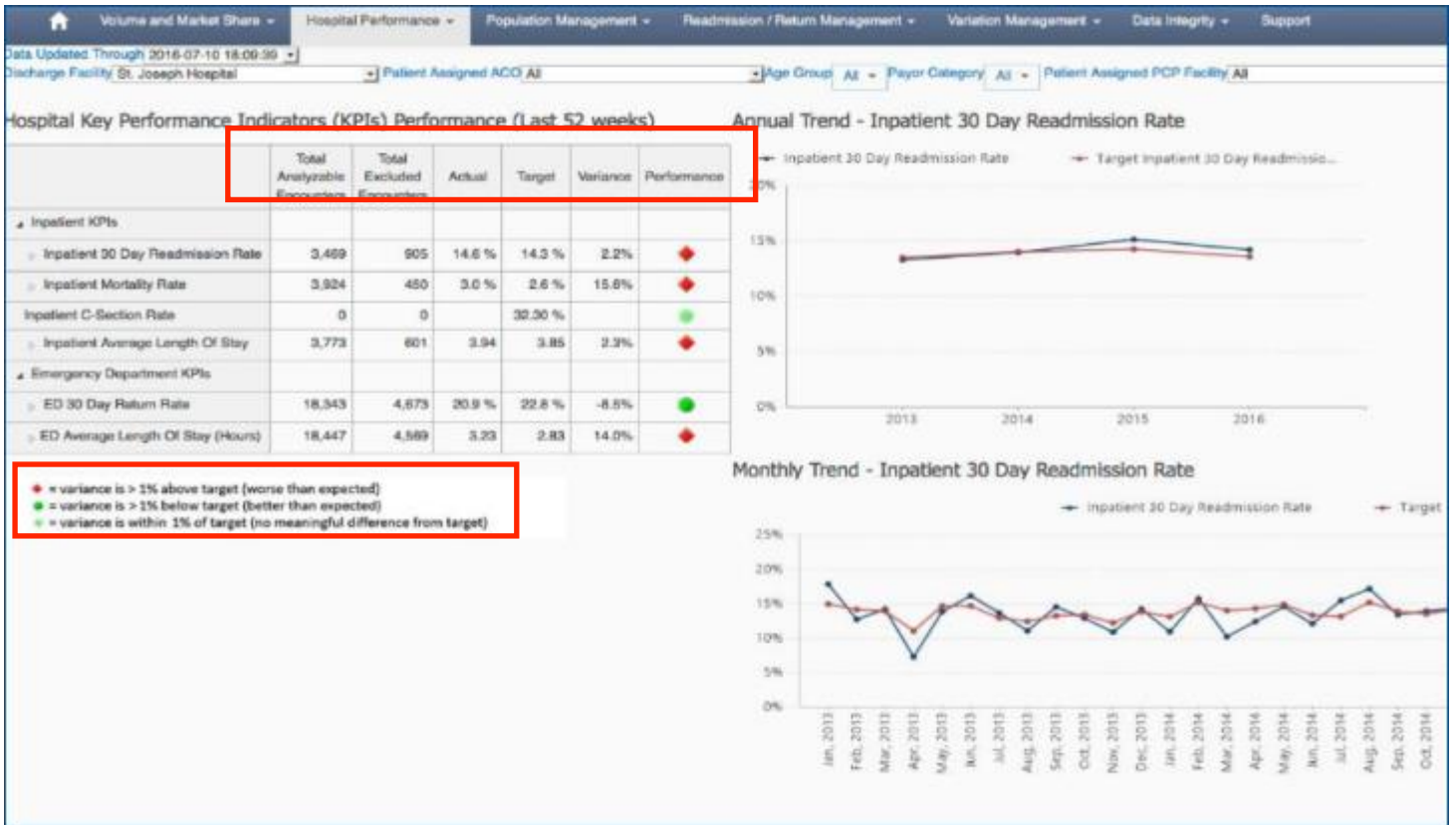
If you want to use the list offline, Click on the **Actions** function and export the list as an excel, PDF, CSV etc.

Actions | 1 | 2 | 3 | 4 | 5 | 6 | 7 | 8 | 9 | 10 | 11 | 12 | 13 | 14 | 15 | 16 | 17 | 18 | 19 | 20 | 21 | 22 | 23 | 24 | 25 | 26 | 27 | 28 | 29 | 30 | 31 | 32 | 33 | 34 | 35 | 36 | 37 | 38 | 39 | 40 | 41 | 42 | 43 | 44 | 45 | 46 | 47 | 48 | 49 | 50 | 51 | 52 | 53 | 54 | 55 | 56 | 57 | 58 | 59 | 60 | 61 | 62 | 63 | 64 | 65 | 66 | 67 | 68 | 69 | 70 | 71 | 72 | 73 | 74 | 75 | 76 | 77 | 78 | 79 | 80 | 81 | 82 | 83 | 84 | 85 | 86 | 87 | 88 | 89 | 90 | 91 | 92 | 93 | 94 | 95 | 96 | 97 | 98 | 99 | 100 | 101 | 102 | 103 | 104 | 105 | 106 | 107 | 108 | 109 | 110 | 111 | 112 | 113 | 114 | 115 | 116 | 117 | 118 | 119 | 120 | 121 | 122 | 123 | 124 | 125 | 126 | 127 | 128 | 129 | 130 | 131 | 132 | 133 | 134 | 135 | 136 | 137 | 138 | 139 | 140 | 141 | 142 | 143 | 144 | 145 | 146 | 147 | 148 | 149 | 150 | 151 | 152 | 153 | 154 | 155 | 156 | 157 | 158 | 159 | 160 | 161 | 162 | 163 | 164 | 165 | 166 | 167 | 168 | 169 | 170 | 171 | 172 | 173 | 174 | 175 | 176 | 177 | 178 | 179 | 180 | 181 | 182 | 183 | 184 | 185 | 186 | 187 | 188 | 189 | 190 | 191 | 192 | 193 | 194 | 195 | 196 | 197 | 198 | 199 | 200 | 201 | 202 | 203 | 204 | 205 | 206 | 207 | 208 | 209 | 210 | 211 | 212 | 213 | 214 | 215 | 216 | 217 | 218 | 219 | 220 | 221 | 222 | 223 | 224 | 225 | 226 | 227 | 228 | 229 | 230 | 231 | 232 | 233 | 234 | 235 | 236 | 237 | 238 | 239 | 240 | 241 | 242 | 243 | 244 | 245 | 246 | 247 | 248 | 249 | 250 | 251 | 252 | 253 | 254 | 255 | 256 | 257 | 258 | 259 | 260 | 261 | 262 | 263 | 264 | 265 | 266 | 267 | 268 | 269 | 270 | 271 | 272 | 273 | 274 | 275 | 276 | 277 | 278 | 279 | 280 | 281 | 282 | 283 | 284 | 285 | 286 | 287 | 288 | 289 | 290 | 291 | 292 | 293 | 294 | 295 | 296 | 297 | 298 | 299 | 300 | 301 | 302 | 303 | 304 | 305 | 306 | 307 | 308 | 309 | 310 | 311 | 312 | 313 | 314 | 315 | 316 | 317 | 318 | 319 | 320 | 321 | 322 | 323 | 324 | 325 | 326 | 327 | 328 | 329 | 330 | 331 | 332 | 333 | 334 | 335 | 336 | 337 | 338 | 339 | 340 | 341 | 342 | 343 | 344 | 345 | 346 | 347 | 348 | 349 | 350 | 351 | 352 | 353 | 354 | 355 | 356 | 357 | 358 | 359 | 360 | 361 | 362 | 363 | 364 | 365 | 366 | 367 | 368 | 369 | 370 | 371 | 372 | 373 | 374 | 375 | 376 | 377 | 378 | 379 | 380 | 381 | 382 | 383 | 384 | 385 | 386 | 387 | 388 | 389 | 390 | 391 | 392 | 393 | 394 | 395 | 396 | 397 | 398 | 399 | 400 | 401 | 402 | 403 | 404 | 405 | 406 | 407 | 408 | 409 | 410 | 411 | 412 | 413 | 414 | 415 | 416 | 417 | 418 | 419 | 420 | 421 | 422 | 423 | 424 | 425 | 426 | 427 | 428 | 429 | 430 | 431 | 432 | 433 | 434 | 435 | 436 | 437 | 438 | 439 | 440 | 441 | 442 | 443 | 444 | 445 | 446 | 447 | 448 | 449 | 450 | 451 | 452 | 453 | 454 | 455 | 456 | 457 | 458 | 459 | 460 | 461 | 462 | 463 | 464 | 465 | 466 | 467 | 468 | 469 | 470 | 471 | 472 | 473 | 474 | 475 | 476 | 477 | 478 | 479 | 480 | 481 | 482 | 483 | 484 | 485 | 486 | 487 | 488 | 489 | 490 | 491 | 492 | 493 | 494 | 495 | 496 | 497 | 498 | 499 | 500 | 501 | 502 | 503 | 504 | 505 | 506 | 507 | 508 | 509 | 510 | 511 | 512 | 513 | 514 | 515 | 516 | 517 | 518 | 519 | 520 | 521 | 522 | 523 | 524 | 525 | 526 | 527 | 528 | 529 | 530 | 531 | 532 | 533 | 534 | 535 | 536 | 537 | 538 | 539 | 540 | 541 | 542 | 543 | 544 | 545 | 546 | 547 | 548 | 549 | 550 | 551 | 552 | 553 | 554 | 555 | 556 | 557 | 558 | 559 | 560 | 561 | 562 | 563 | 564 | 565 | 566 | 567 | 568 | 569 | 570 | 571 | 572 | 573 | 574 | 575 | 576 | 577 | 578 | 579 | 580 | 581 | 582 | 583 | 584 | 585 | 586 | 587 | 588 | 589 | 590 | 591 | 592 | 593 | 594 | 595 | 596 | 597 | 598 | 599 | 600 | 601 | 602 | 603 | 604 | 605 | 606 | 607 | 608 | 609 | 610 | 611 | 612 | 613 | 614 | 615 | 616 | 617 | 618 | 619 | 620 | 621 | 622 | 623 | 624 | 625 | 626 | 627 | 628 | 629 | 630 | 631 | 632 | 633 | 634 | 635 | 636 | 637 | 638 | 639 | 640 | 641 | 642 | 643 | 644 | 645 | 646 | 647 | 648 | 649 | 650 | 651 | 652 | 653 | 654 | 655 | 656 | 657 | 658 | 659 | 660 | 661 | 662 | 663 | 664 | 665 | 666 | 667 | 668 | 669 | 670 | 671 | 672 | 673 | 674 | 675 | 676 | 677 | 678 | 679 | 680 | 681 | 682 | 683 | 684 | 685 | 686 | 687 | 688 | 689 | 690 | 691 | 692 | 693 | 694 | 695 | 696 | 697 | 698 | 699 | 700 | 701 | 702 | 703 | 704 | 705 | 706 | 707 | 708 | 709 | 710 | 711 | 712 | 713 | 714 | 715 | 716 | 717 | 718 | 719 | 720 | 721 | 722 | 723 | 724 | 725 | 726 | 727 | 728 | 729 | 730 | 731 | 732 | 733 | 734 | 735 | 736 | 737 | 738 | 739 | 740 | 741 | 742 | 743 | 744 | 745 | 746 | 747 | 748 | 749 | 750 | 751 | 752 | 753 | 754 | 755 | 756 | 757 | 758 | 759 | 760 | 761 | 762 | 763 | 764 | 765 | 766 | 767 | 768 | 769 | 770 | 771 | 772 | 773 | 774 | 775 | 776 | 777 | 778 | 779 | 780 | 781 | 782 | 783 | 784 | 785 | 786 | 787 | 788 | 789 | 790 | 791 | 792 | 793 | 794 | 795 | 796 | 797 | 798 | 799 | 800 | 801 | 802 | 803 | 804 | 805 | 806 | 807 | 808 | 809 | 810 | 811 | 812 | 813 | 814 | 815 | 816 | 817 | 818 | 819 | 820 | 821 | 822 | 823 | 824 | 825 | 826 | 827 | 828 | 829 | 830 | 831 | 832 | 833 | 834 | 835 | 836 | 837 | 838 | 839 | 840 | 841 | 842 | 843 | 844 | 845 | 846 | 847 | 848 | 849 | 850 | 851 | 852 | 853 | 854 | 855 | 856 | 857 | 858 | 859 | 860 | 861 | 862 | 863 | 864 | 865 | 866 | 867 | 868 | 869 | 870 | 871 | 872 | 873 | 874 | 875 | 876 | 877 | 878 | 879 | 880 | 881 | 882 | 883 | 884 | 885 | 886 | 887 | 888 | 889 | 890 | 891 | 892 | 893 | 894 | 895 | 896 | 897 | 898 | 899 | 900 | 901 | 902 | 903 | 904 | 905 | 906 | 907 | 908 | 909 | 910 | 911 | 912 | 913 | 914 | 915 | 916 | 917 | 918 | 919 | 920 | 921 | 922 | 923 | 924 | 925 | 926 | 927 | 928 | 929 | 930 | 931 | 932 | 933 | 934 | 935 | 936 | 937 | 938 | 939 | 940 | 941 | 942 | 943 | 944 | 945 | 946 | 947 | 948 | 949 | 950 | 951 | 952 | 953 | 954 | 955 | 956 | 957 | 958 | 959 | 960 | 961 | 962 | 963 | 964 | 965 | 966 | 967 | 968 | 969 | 970 | 971 | 972 | 973 | 974 | 975 | 976 | 977 | 978 | 979 | 980 | 981 | 982 | 983 | 984 | 985 | 986 | 987 | 988 | 989 | 990 | 991 | 992 | 993 | 994 | 995 | 996 | 997 | 998 | 999 | 1000 | 1001 | 1002 | 1003 | 1004 | 1005 | 1006 | 1007 | 1008 | 1009 | 1010 | 1011 | 1012 | 1013 | 1014 | 1015 | 1016 | 1017 | 1018 | 1019 | 1020 | 1021 | 1022 | 1023 | 1024 | 1025 | 1026 | 1027 | 1028 | 1029 | 1030 | 1031 | 1032 | 1033 | 1034 | 1035 | 1036 | 1037 | 1038 | 1039 | 1040 | 1041 | 1042 | 1043 | 1044 | 1045 | 1046 | 1047 | 1048 | 1049 | 1050 | 1051 | 1052 | 1053 | 1054 | 1055 | 1056 | 1057 | 1058 | 1059 | 1060 | 1061 | 1062 | 1063 | 1064 | 1065 | 1066 | 1067 | 1068 | 1069 | 1070 | 1071 | 1072 | 1073 | 1074 | 1075 | 1076 | 1077 | 1078 | 1079 | 1080 | 1081 | 1082 | 1083 | 1084 | 1085 | 1086 | 1087 | 1088 | 1089 | 1090 | 1091 | 1092 | 1093 | 1094 | 1095 | 1096 | 1097 | 1098 | 1099 | 1100 | 1101 | 1102 | 1103 | 1104 | 1105 | 1106 | 1107 | 1108 | 1109 | 1110 | 1111 | 1112 | 1113 | 1114 | 1115 | 1116 | 1117 | 1118 | 1119 | 1120 | 1121 | 1122 | 1123 | 1124 | 1125 | 1126 | 1127 | 1128 | 1129 | 1130 | 1131 | 1132 | 1133 | 1134 | 1135 | 1136 | 1137 | 1138 | 1139 | 1140 | 1141 | 1142 | 1143 | 1144 | 1145 | 1146 | 1147 | 1148 | 1149 | 1150 | 1151 | 1152 | 1153 | 1154 | 1155 | 1156 | 1157 | 1158 | 1159 | 1160 | 1161 | 1162 | 1163 | 1164 | 1165 | 1166 | 1167 | 1168 | 1169 | 1170 | 1171 | 1172 | 1173 | 1174 | 1175 | 1176 | 1177 | 1178 | 1179 | 1180 | 1181 | 1182 | 1183 | 1184 | 1185 | 1186 | 1187 | 1188 | 1189 | 1190 | 1191 | 1192 | 1193 | 1194 | 1195 | 1196 | 1197 | 1198 | 1199 | 1200 | 1201 | 1202 | 1203 | 1204 | 1205 | 1206 | 1207 | 1208 | 1209 | 1210 | 1211 | 1212 | 1213 | 1214 | 1215 | 1216 | 1217 | 1218 | 1219 | 1220 | 1221 | 1222 | 1223 | 1224 | 1225 | 1226 | 1227 | 1228 | 1229 | 1230 | 1231 | 1232 | 1233 | 1234 | 1235 | 1236 | 1237 | 1238 | 1239 | 1240 | 1241 | 1242 | 1243 | 1244 | 1245 | 1246 | 1247 | 1248 | 1249 | 1250 | 1251 | 1252 | 1253 | 1254 | 1255 | 1256 | 1257 | 1258 | 1259 | 1260 | 1261 | 1262 | 1263 | 1264 | 1265 | 1266 | 1267 | 1268 | 1269 | 1270 | 1271 | 1272 | 1273 | 1274 | 1275 | 1276 | 1277 | 1278 | 1279 | 1280 | 1281 | 1282 | 1283 | 1284 | 1285 | 1286 | 1287 | 1288 | 1289 | 1290 | 1291 | 1292 | 1293 | 1294 | 1295 | 1296 | 1297 | 1298 | 1299 | 1300 | 1301 | 1302 | 1303 | 1304 | 1305 | 1306 | 1307 | 1308 | 1309 | 1310 | 1311 | 1312 | 1313 | 1314 | 1315 | 1316 | 1317 | 1318 | 1319 | 1320 | 1321 | 1322 | 1323 | 1324 | 1325 | 1326 | 1327 | 1328 | 1329 | 1330 | 1331 | 1332 | 1333 | 1334 | 1335 | 1336 | 1337 | 1338 | 1339 | 1340 | 1341 | 1342 | 1343 | 1344 | 1345 | 1346 | 1347 | 1348 | 1349 | 1350 | 1351 | 1352 | 1353 | 1354 | 1355 | 1356 | 1357 | 1358 | 1359 | 1360 | 1361 | 1362 | 1363 | 1364 | 1365 | 1366 | 1367 | 1368 | 1369 | 1370 | 1371 | 1372 | 1373 | 1374 | 1375 | 1376 | 1377 | 1378 | 1379 | 1380 | 1381 | 1382 | 1383 | 1384 | 1385 | 1386 | 1387 | 1388 | 1389 | 1390 | 1391 | 1392 | 1393 | 1394 | 1395 | 1396 | 1397 | 1398 | 1399 | 1400 | 1401 | 1402 | 1403 | 1404 | 1405 | 1406 | 1407 | 1408 | 1409 | 1410 | 1411 | 1412 | 1413 | 1414 | 1415 | 1416 | 1417 | 1418 | 1419 | 1420 | 1421 | 1422 | 1423 | 1424 | 1425 | 1426 | 1427 | 1428 | 1429 | 1430 | 1431 | 1432 | 1433 | 1434 | 1435 | 1436 | 1437 | 1438 | 1439 | 1440 | 1441 | 1442 | 1443 | 1444 | 1445 | 1446 | 1447 | 1448 | 1449 | 1450 | 1451 | 1452 | 1453 | 1454 | 1455 | 1456 | 1457 | 1458 | 1459 | 1460 | 1461 | 1462 | 1463 | 1464 | 1465 | 1466 | 1467 | 1468 | 1469 | 1470 | 1471 | 1472 | 1473 | 1474 | 1475 | 1476 | 1477 | 1478 | 1479 | 1480 | 1481 | 1482 | 1483 | 1484 | 1485 | 1486 | 1487 | 1488 | 1489 | 1490 | 1491 | 1492 | 1493 | 1494 | 1495 | 1496 | 1497 | 1498 | 1499 | 1500 | 1501 | 1502 | 1503 | 1504 | 1505 | 1506 | 1507 | 1508 | 1509 | 1510 | 1511 | 1512 | 1513 | 1514 | 1515 | 1516 | 1517 | 1518 | 1519 | 1520 | 1521 | 1522 | 1523 | 1524 | 1525 | 1526 | 1527 | 1528 | 1529 | 1530 | 1531 | 1532 | 1533 | 1534 | 1535 | 1536 | 1537 | 1538 | 1539 | 1540 | 1541 | 1542 | 1543 | 1544 | 1545 | 1546 | 1547 | 1548 | 1549 | 1550 | 1551 | 1552 | 1553 | 1554 | 1555 | 1556 | 1557 | 1558 | 1559 | 1560 | 1561 | 1562 | 1563 | 1564 | 1565 | 1566 | 1567 | 1568 | 1569 | 1570 | 1571 | 1572 | 1573 | 1574 | 1575 | 1576 | 1577 | 1578 | 1579 | 1580 | 1581 | 1582 | 1583 | 1584 | 1585 | 1586 | 1587 | 1588 | 1589 | 1590 | 1591 | 1592 | 1593 | 1594 | 1595 | 1596 | 1597 | 1598 | 1599 | 1600 | 1601 | 1602 | 1603 | 1604 | 1605 | 1606 | 1607 | 1608 | 1609 | 1610 | 1611 | 1612 | 1613 | 1614 | 1615 | 1616 | 1617 | 1618 | 1619 | 1620 | 1621 | 1622 | 1623 | 1624 | 1625 | 1626 | 1627 | 1628 | 1629 | 1630 | 1631 | 1632 | 1633 | 1634 | 1635 | 1636 | 1637 | 1638 | 1639 | 1640 | 1641 | 1642 | 1643 | 1644 | 1645 | 1646 | 1647 | 1648 | 1649 | 1650 | 1651 | 1652 | 1653 | 1654 | 1655 | 1656 | 1657 | 1658 | 1659 | 1660 | 1661 | 1662 | 1663 | 1664 | 1665 | 1666 | 1667 | 1668 | 1669 | 1670 | 1671 | 1672 | 1673 | 1674 | 1675 | 1676 | 1677 | 1678 | 1679 | 1680 | 1681 | 1682 | 1683 | 1684 | 1685 | 1686 | 1687 | 1688 | 1689 | 1690 | 1691 | 1692 | 1693 | 1694 | 1695 | 1696 | 1697 | 1698 | 1699 | 1700 | 1701 | 1702 | 1703 | 1704 | 1705 | 1706 | 1707 | 1708 | 1709 | 1710 | 1711 | 1712 | 1713 | 1714 | 1715 | 1716 | 1717 | 1718 | 1719 | 1720 | 1721 | 1722 | 1723 | 1724 | 1725 | 1726 | 1727 | 1728 | 1729 | 1730 | 1731 | 1732 | 1733 | 1734 | 1735 | 1736 | 1737 | 1738 | 1739 | 1740 | 1741 | 1742 | 1743 | 1744 | 1745 | 1746 | 1747 | 1748 | 1749 | 1750 | 1751 | 1752 | 1753 | 1754 | 1755 | 1756 | 1757 | 1758 | 1759 | 1760 | 1761 | 1762 | 1763 | 1764 | 1765 | 1766 | 1767 | 1768 | 1769 | 1770 | 1771 | 1772 | 1773 | 1774 | 1775 | 1776 | 1777 | 1778 | 1779 | 1780 | 1781 | 1782 | 1783 | 1784 | 1785 | 1786 | 1787 | 1788 | 1789 | 1790 | 1791 | 1792 | 1793 | 1794 | 1795 | 1796 | 1797 | 1798 | 1799 | 1800 | 1801 | 1802 | 1803 | 1804 | 1805 | 1806 | 1807 | 1808 | 1809 | 1810 | 1811 | 1812 | 1813 | 1814 | 1815 | 1816 | 1817 | 1818 | 1819 | 1820 | 1821 | 1822 | 1823 | 1824 | 1825 | 1826 | 1827 | 1828 | 1829 | 1830 | 1831 | 1832 | 1833 | 1834 | 1835 | 1836 | 1837 | 1838 | 1839 | 1840 | 1841 | 1842 | 1843 | 1844 | 1845 | 1846 | 1847 | 1848 | 1849 | 1850 | 1851 | 1852 | 1853 | 1854 | 1855 | 1856 | 1857 | 1858 | 1859 | 1860 | 1861 | 1862 | 1863 | 1864 | 1865 | 1866 | 1867 | 1868 | 1869 | 1870 | 1871 | 1872 | 1873 | 1874 | 1875 | 1876 | 1877 | 1878 | 1879 | 1880 | 1881 | 1882 | 1883 | 1884 | 1885 | 1886 | 1887 | 1888 | 1889 | 1890 | 1891 | 1892 | 1893 | 1894 | 1895 | 1896 | 1897 | 1898 | 1899 | 1900 | 1901 | 1902 | 1903 | 1904 | 1905 | 1906 | 1907 | 1908 | 1909 | 1910 | 1911 | 1912 | 1913 | 1914 | 1915 | 1916 | 1917 | 1918 | 1919 | 1920 | 1921 | 1922 | 1923 | 1924 | 1925 | 1926 | 1927 | 1928 | 1929 | 1930 | 1931 | 1932 | 1933 | 1934 | 1935 | 1936 | 1937 | 1938 | 1939 | 1940 | 1941 | 1942 | 1943 | 1944 | 1945 | 1946 | 1947 | 1948 | 1949 | 1950 | 1951 | 1952 | 1953 | 1954 | 1955 | 1956 | 1957 | 1958 | 1959 | 1960 | 1961 | 1962 | 1963 | 1964 | 1965 | 1966 | 1967 | 1968 | 1969 | 1970 | 1971 | 1972 | 1973 | 1974 | 1975 | 1976 | 1977 | 1978 | 1979 | 1980 | 1981 | 1982 | 1983 | 1984 | 1985 | 1986 | 1987 | 1988 | 1989 | 1990 | 1991 | 1992 | 1993 | 1994 | 1995 | 1996 | 1997 | 1998 | 1999 | 2000 | 2001 | 2002 | 2003 | 2004 | 2005 | 2006 | 2007 | 2008 | 2009 | 2010 | 2011 | 2012 | 2013 | 2014 | 2015 | 2016 | 2017 | 2018 | 2019 | 2020 | 2021 | 2022 | 2023 | 2024 | 2025 | 2026 | 2027 | 2028 | 2029 | 2030 | 2031 | 2032 | 2033 | 2034 | 2035 | 2036 | 2037 | 2038 | 2039 | 2040 | 2041 | 2042 | 2043 | 2044 | 2045 | 2046 | 2047 | 2048 | 2049 | 2050 | 2051 | 2052 | 2053 | 2054 | 2055 | 2056 | 2057 | 2058 | 2059 | 2060 | 2061 | 2062 | 2063 | 2064 | 2065 | 2066 | 2067 | 2068 | 2069 | 2070 | 2071 | 2072 | 2073 | 2074 | 2075 | 2076 | 2077 | 2078 | 2079 | 2080 | 2081 | 2082 | 2083 | 2084 | 2085 | 2086 | 2087 | 2088 | 2089 | 2090 | 2091 | 2092 | 2093 | 2094 | 2095 | 2096 | 2097 | 2098 | 2099 | 2100 | 2101 | 2102 | 2103 | 2104 | 2105 | 2106 | 2107 | 2108 | 2109 | 2110 | 2111 | 2112 | 2113 | 2114 | 2115 | 2116 | 2117 | 2118 | 2119 | 2120 | 2121 | 2122 | 2123 | 2124 | 2125 | 2126 | 2127 | 2128 | 2129 | 2130 | 2131 | 2132 | 2133 | 2134 | 2135 | 2136 | 2137 | 2138 | 2139 | 2140 | 2141 | 2142 | 2143 |

Patient Clinical Summary



Hospital Performance



Accessing Analytics

<http://www.hinanalytics.org>

To get an account or reset your password, contact HIN Customer Care at customercare@hinfo.net or 207-541-9250

Compatible with Internet Explorer 10.0 (PC) or Firefox (Mac)

Resources

www.hinfonet.org/training-tools

Training & Tools

We offer in-person and online training for all our services. Our [Health Information Exchange \(HIE\) education and trainings](#) are led by Sharon Bearor, RN, BSN, Clinical Educator. Our online training site hinfonetacademy.org also provides courses to better understand and effectively use the HIE.

Training Materials:

Analytics & Reporting Videos

- Understanding the [Hospital Performance](#) dashboard
- Understanding the [Patient Clinical Summary](#)
- [Creating a Patient List](#)
- Identifying [Patients At-Risk for Inpatient Readmission](#)
- Identifying [Patients At-Risk for 30-Day ED Return](#)

Analytics & Reporting [Reference Guide](#)

Clinical Portal Videos

- [Overview video](#) on how to navigate the clinical portal
- [Educating Patients about HealthInfoNet](#) for registration staff and others with direct patient contact
- [Clinical Portal Audit Tutorial](#) for HIE participant auditor roles
- [Sensitive Data Access Tutorial](#) for HIE users accessing mental health data

Clinical Portal Reference Guides

- [User Reference Guide](#)
- [Auditor Reference Guide](#)
- [HelpDesk Reference Guide](#)

Contact Information

125 Presumpscot Street Box 8
Portland, Maine 04103

(866) 592-4352 toll free

(207) 541-9250 local

(207) 541-9258 fax

Monday-Friday from 8am – 4:30pm

www.hinfonet.org

CustomerCare@hinfonet.org

apr@hinfonet.org (Password Reset Requests)